PAD

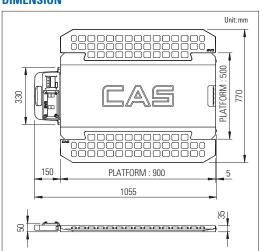
SPECIFICATIONS(BODY)

Platform Size (mm)	900x500x34	700x500x34	500x400x34
Body Weight (kg)	30kg or less (incl. Display Module)	25kg or less (incl. Display Module)	20kg or less (incl. Ramp, Display Module)
CAPA(ton)	20, 15, 10	15, 10, 5	5, 2, 1
Division(kg)	20, 20, 10	20, 10, 5	5, 2, 1
Protection Class	IP67 or higher		

SPECIFICATIONS(DISPLAY MODULE)

DISPLAY	5digit LCD (excl. "-"), 15mm high digits, backlight	
KEY	On/OFF, Zero, Sum (kg/lb), Light	
Protection Class	IP67 or higher	
Communication Type	BLE	
Communication Distance	100m or greater	
A/D Conversion Speed	Static weighing: 10 times/sec, Dynamic weighing: 100 times/sec	
Battery Power	3.7V / 4Ah (Li-ion 9,000mAh)	
Run Time / Charge Time	170 hrs / 12 hrs	
Charging Type	Battery removable type	
Content of Display	Refer to Sheet for detail of display	
Main Functions	Set weight dependent speed (low speed – high speed) Set auto calibration scope Set dynamic or static weight (WIM) / WIM spec: Accuracy +/- 3% in motion no less than 10 km/h When WIM is enabled, displays SLOW or FAST depending on vehicle incoming speed	
Option	A structure without display	

DIMENSION

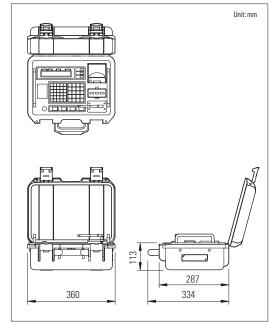


INDICATOR

SPECIFICATIONS

DISPLAY	GRAPHIC LCD WITH BACKLIGHT	
Battery power	Use conventional RW-5002PL battery	
Use time b/w charges	Up to 40 hours	
Charging	8 hours	
Printer	Thermal	
Communication type	BLE	
Interconnect platforms up to	12 pcs	
Weight (kg)	4.5	
Option	Cigar jack power	
DATA communication type	RS-232C / USB (for data backup)	
Memory	Large memory capacity of 10,000 or more data sets based on 6 truck axles	
PC PROGRAM	Store/manage data thru USB or RS-232C	
Арр	Check/save weights via interface with indicator or PAD	
Certification	EMC certified locally	

DIMENSION





INDUSTRIAL WEIGHING SOLUTION™

RW-PLZ

Road Weigher

RW-PLZ is easy portable set of vehicle weighing scale that is usually used to weigh the road vehicles. RW-PLZ consists of weighing platform scale and indicator, and both are designed to endure rough environment.



Waterproof





Scan with your smartphone to find more products





Waterproof (IP67)

Low Profile (25mm)

Wireless Communication

Individual Display

RW-PLZ Road Weigher









Waterproof Structure (IP67, CAPS Waterproofing upgraded)

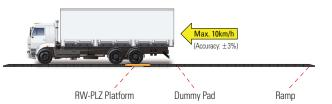
LOADCELL : CPAS LOADCELL

INDICATOR(Built-in type): MAIN PCB ASS'Y, BATTERY



Weighing-in-Motion (WIM)

- RW-PLZ has both static and dynamic weighing(Weighing in Motion) function.
- Via WIM function, users can conveniently measure a vehicle's weight.
- In case of WIM, dummy pads are required and accuracy is +/-3% when vehicle speed is under 10km/h





RW-5002PL

Wireless Communication System

Users can measure a weight via wireless communication (Bluetooth) much easier and more comfortable than via a wire communication, and maintenance cost of wire will be reduced.

Also, RW-5002PL indicator can be connected up to 12 RW-PLZ platforms simultaneously.



RW-PLZ

Built-in Thermal Printer

RW-5002PL

Built-in thermal printer enables to print out various contents such as companinspector, driver and weight data easily.



Smart Phone / PC